

UWL REPOSITORY

repository.uwl.ac.uk

AI Assistance for Chemical Analysis of PPCPs in Water and Wastewater: Highlights and Potentials

Kavianpour, Babak, Piadeh, Farzad, Gheibi, Mohamad, Ardakanian, Atiyeh and Behzadian, Kourosh ORCID: https://orcid.org/0000-0002-1459-8408 (2024) AI Assistance for Chemical Analysis of PPCPs in Water and Wastewater: Highlights and Potentials. In: SETAC Europe 34th Annual Meeting -Palacio de Exposiciones y Congresos, 5-9 May 2024, Seville, Spain.

This is the Presentation of the final output.

UWL repository link: https://repository.uwl.ac.uk/id/eprint/12006/

Alternative formats: If you require this document in an alternative format, please contact: <u>open.research@uwl.ac.uk</u>

Copyright: Creative Commons: Attribution 4.0

Copyright and moral rights for the publications made accessible in the public portal are retained by the authors and/or other copyright owners and it is a condition of accessing publications that users recognise and abide by the legal requirements associated with these rights.

Take down policy: If you believe that this document breaches copyright, please contact us at <u>open.research@uwl.ac.uk</u> providing details, and we will remove access to the work immediately and investigate your claim.



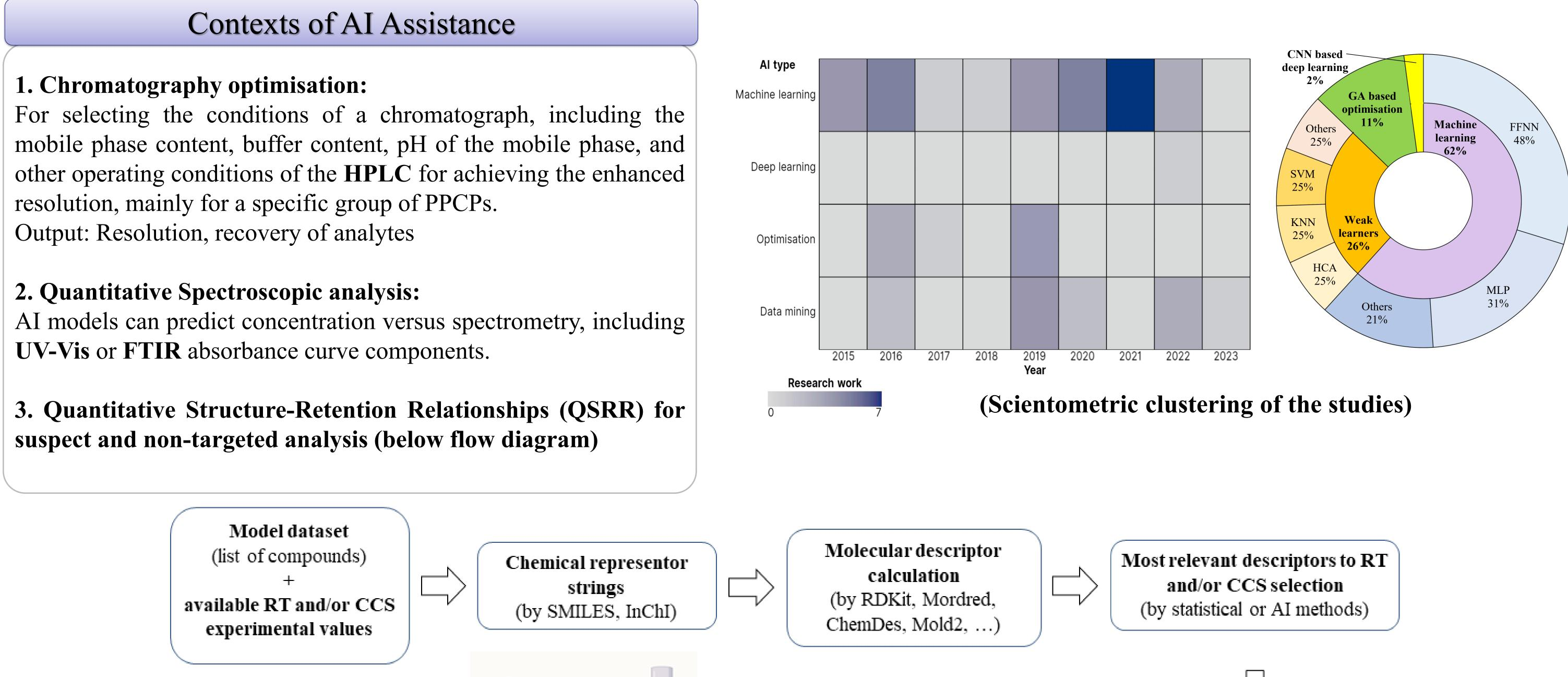
Al Assistance for Chemical Analysis of PPCPs in Water and Wastewater: Highlights and Potentials

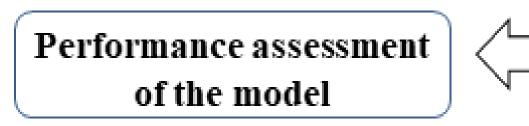
Babak Kavianpour¹, F. Piadeh², M.Gheibi³, A. Ardakanian¹, K. Behzadian¹

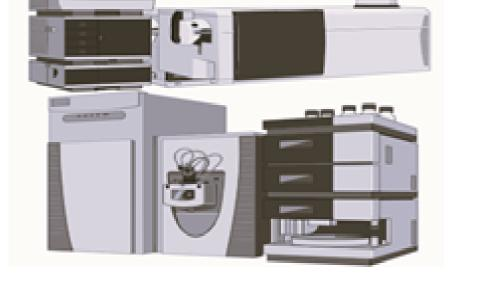
¹School of Computing and Engineering, University of West London, UK ²Centre for Engineering Research, Engineering and Computer Science, University of Hertfordshire, UK ³Association of Talent Under Liberty in Technology (TULTECH), Tallinn, Estonia

Introduction

AI can be applied in (1) Chromatography optimisations and (2) quantitative spectroscopy analyses for less complex matrices or individual PPCPs as well as (3) suspect or non-targeted analysis to tentatively detect compounds using high-resolution mass spectrometry (HRMS) by predicting the retention time (RT) and/or collision cross-section (CCS) in line with m/z and ion fragmentation matching, especially in the case of transformation or degradation products in complex environmental or wastewater matrices. However, the AI models externally validated by PPCPs in real water and wastewater samples have not been surveyed sufficiently.







External validation (new compounds)	<u> </u>
Reference standard material th/without environmental samples	

AI Model development and validation (training & blind testing to predict RT and/or CCS)

JNIVERSITY OF

WEST LONDON

University of Hertfordshire

TULTECH

(AI modeling for Suspect and non-targeted)

Review highlights

- While spectroscopy positives include simplicity, cost-effectiveness, and environmental friendliness, analyses have sensitivity challenges for PPCPs in real water samples below $\mu g/L$.
- QSSR Model inputs and performances significantly rely on the selection of the dataset of compounds.
- External validation of the models using HRMS might not necessarily be aligned with conventional training and blind testing regarding errors and selecting the best algorithm among a group of AI methods.

Potentials and Perspectives

- Very few studies focus on AI assistance for metabolites and degradation \bullet products of PPCPs.
- The effects of environmental matrices, dataset size, PPCP classifications and models' key descriptors per therapeutic classes of PPCPs are yet to be sufficiently analysed.
- Since models are developed over different compounds and descriptors, comparing the models between studies is challenging. Therefore, new studies are needed to account for more versatile AI models.
- There is a shift toward more sophisticated AI models, such as graph (GNN) or convolutional neural networks (CNN). However, the typical 3—to 4-layer GRNN or MLP models have shown reliability.
- The selected number of molecular descriptors varies between 5 and 24 among the studies. The most important shared ones are lipophilicity and the number of oxygen and carbon atoms, but the majority are study—and dataset-specific.
- Integrating LC-HRMS with ion mobility separation (IMS) to measure CCS, which is matrix-independent, can significantly boost confidence in the detection of metabolites, transformation, and degradation products.

Selected References

Barron, L. P., & McEneff, G. L. (2016). Gradient liquid chromatographic retention time prediction for suspect screening applications: A critical assessment of a generalised artificial neural network-based approach across 10 multi-residue reversed-phase analytical methods. *Talanta*, 147, 261–270

Mollerup, C. B., Mardal, M., Dalsgaard, P. W., Linnet, K., & Barron, L. P. (2018). Prediction of collision cross section and retention time for broad scope screening in gradient reversed-phase liquid chromatography-ion mobility-high resolution accurate mass spectrometry. Journal of Chromatography A, 1542, 82–88.

Aalizadeh, R., Nika, M. C., & Thomaidis, N. S. (2019). Development and application of retention time prediction models in the suspect and non-target screening of emerging contaminants. Journal of Hazardous Materials, 363, 277–285



babak.kavianpour@uwl.ac.uk